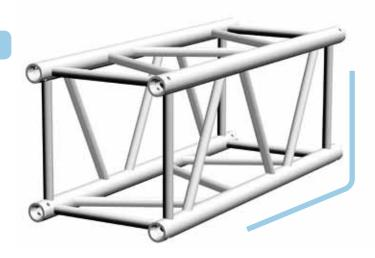
PROFESSIONAL HD 40

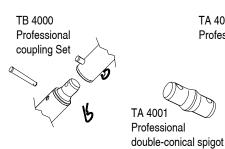
GENERAL FEATURES

Aluminium 6082-T6 alloy Truss, main tube Ø 50 x 3 mm, diagonal tube Ø 25 x 2 mm.

COUPLING SYSTEM

Double trunk-conical shaped spigot, quick pin and "R" clip are the best solution for high loading capacities. The wide range of accessories makes the product versatile both in a professional sphere and in situations where endusers need to rig heavy equipments (service organizers and show business operators).

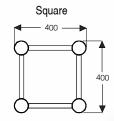




TA 4006 Professional quick pin

"R" clip 2 mm





| Truss Length | CODE | WEIGHT | Description |
|--------------|----------|----------|---|
| 0,5 m | TB 44405 | 8,15 kg | Professional HD 40 Square Truss - 0,5 m |
| 1,0 m | TB 44410 | 10,35 kg | Professional HD 40 Square Truss - 1,0 m |
| 1,5 m | TB 44415 | 14,10 kg | Professional HD 40 Square Truss - 1,5 m |
| 2,0 m | TB 44420 | 17,20 kg | Professional HD 40 Square Truss - 2,0 m |
| 2,5 m | TB 44425 | 20,70 kg | Professional HD 40 Square Truss - 2,5 m |
| 3,0 m | TB 44430 | 24,07 kg | Professional HD 40 Square Truss - 3,0 m |
| 3,5 m | TB 44435 | 27,20 kg | Professional HD 40 Square Truss - 3,5 m |
| 4,0 m | TB 44440 | 30,10 kg | Professional HD 40 Square Truss - 4,0 m |

| Truss Length | POINT LOAD | DISTRIBUTED LOAD |
|--------------|------------|------------------|
| | | |
| 4 m | 1500 | 700 |
| 6 m | 1494 | 466 |
| 8 m | 1096 | 274 |
| 10 m | 851 | 170 |
| 12 m | 684 | 114 |
| 14 m | 560 | 80 |
| 16 m | 464 | 58 |